STUDENT SATISFACTION SURVEY

(Session 2020-21)

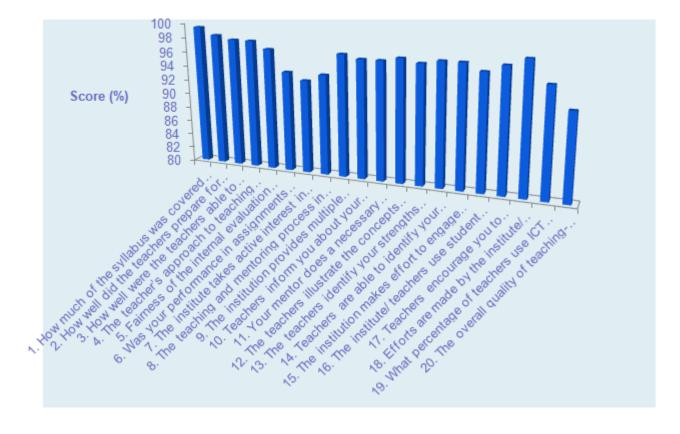


Banasthali Vidyapith
P.O. Banasthali Vidyapith-304022
(Rajasthan)

Report of Student Satisfaction Survey 2020-21

The student satisfaction survey related to Teaching, Learning and Evaluation has been conducted for the session 2020-21. In total, 20 questions have been included in questionnaire for this session. As specified in the NAAC questionnaire every question has been scaled from 0 to 4.

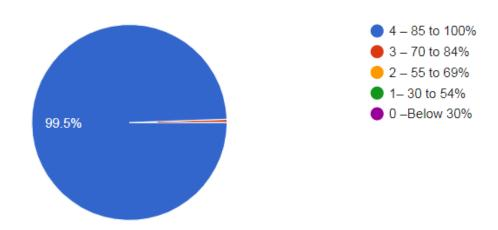
The questionnaire has been shared online with the students and 1072 responses have been recorded and considered for evaluation of the report. The overall Score of student satisfaction was found to be 95.15%.



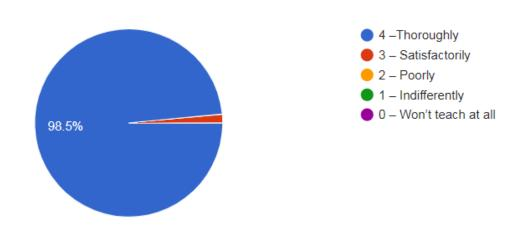
Graphical Summary of Student Satisfaction Survey 2020-21

Question wise graphical representation of Student Responses

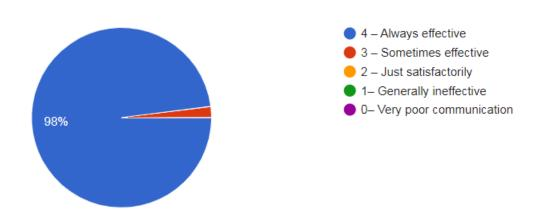
1. How much of the syllabus was covered in the class?



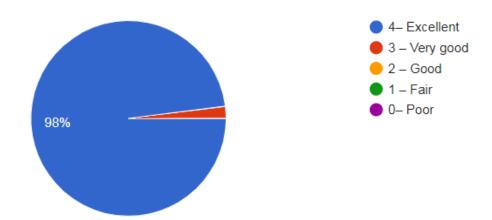
2. How well did the teachers prepare for the classes?



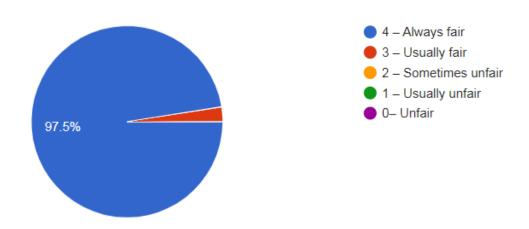
3. How well were the teachers able to communicate?



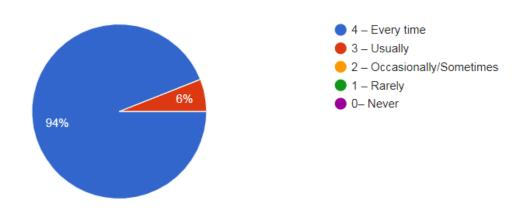
4. The teacher's approach to teaching can best be described as



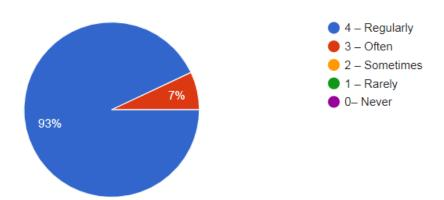
5. Fairness of the internal evaluation process by the teachers.



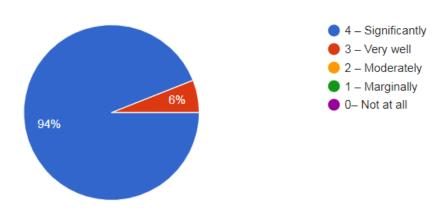
6. Was your performance in assignments discussed with you?



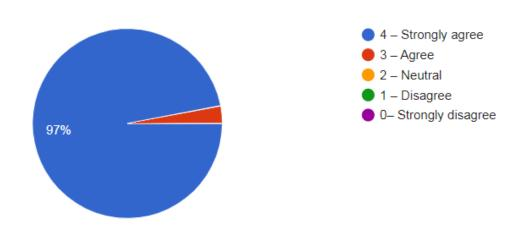
7. The institute takes active interest in promoting internship, student exchange, field visit opportunities for students.



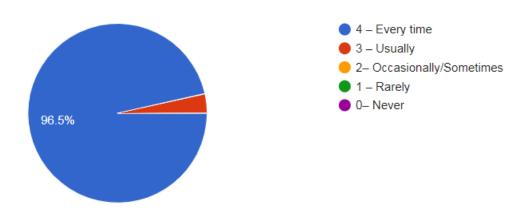
8. The teaching and mentoring process in your institution facilitates you in cognitive, social and emotional growth.



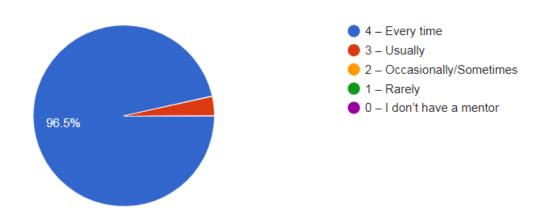
9. The institution provides multiple opportunities to learn and grow.



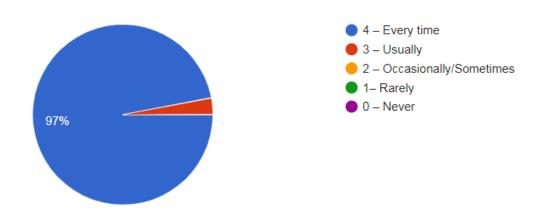
10. Teachers inform you about your expected competencies, course outcomes and programme outcomes.



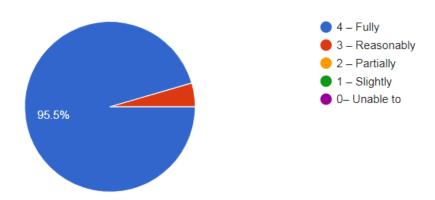
11. Your mentor does a necessary follow-up with an assigned task to you.



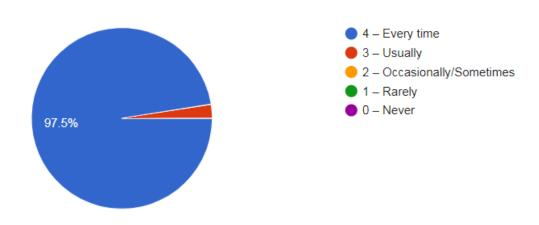
12. The teachers illustrate the concepts through examples and applications.



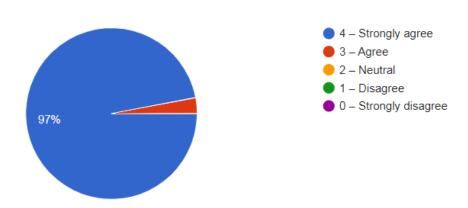
13. The teachers identify your strengths and encourage you with providing right level of challenges.



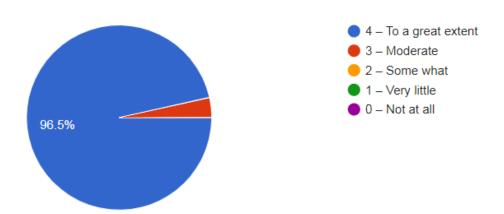
14. Teachers are able to identify your weaknesses and help you to overcome them.



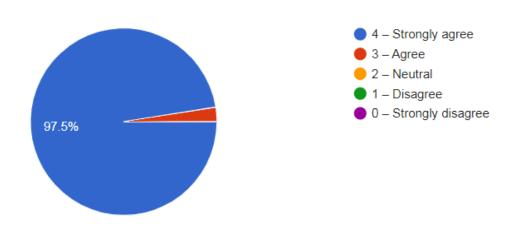
15. The institution makes effort to engage students in the monitoring, review and continuous quality improvement of the teaching learning process.



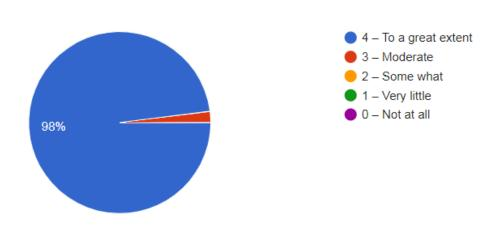
16. The institute/ teachers use student centric methods, such as experiential learning, participative learning and problem solving methodologies for enhancing learning experiences.



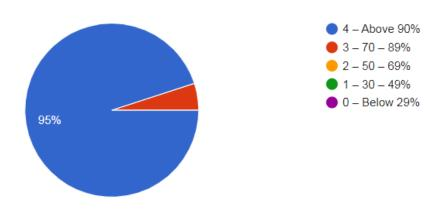
17. Teachers encourage you to participate in extracurricular activities.



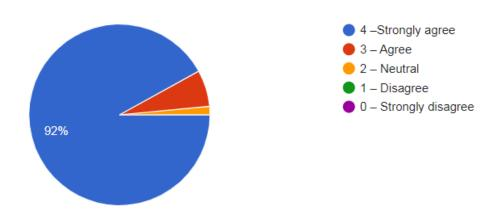
18. Efforts are made by the institute/ teachers to inculcate soft skills, life skills and employability skills to make you ready for the world of work.



19. What percentage of teachers use ICT tools such as LCD projector, Multimedia, etc. while teaching.



20. The overall quality of teaching-learning process in your institute is very good.



QUESTIONNAIRE

STUDENT SATISFACTION SURVEY 2020-21

1. How much of the syllabus was covered in the class?
4 – 85 to 100%
3 – 70 to 84%
2 – 55 to 69%
1– 30 to 54%
0 –Below 30%
2. How well did the teachers prepare for the classes?
4 –Thoroughly
3 – Satisfactorily
2 – Poorly
1 – Indifferently
0 – Won't teach at all
3. How well were the teachers able to communicate?
4 – Always effective
3 – Sometimes effective
2 – Just satisfactorily
1- Generally ineffective
0– Very poor communication
4. The teacher's approach to teaching can best be described as
4– Excellent
3 – Very good
2 – Good
1 – Fair
0– Poor
5. Fairness of the internal evaluation process by the teachers.
4 – Always fair
3 – Usually fair
2 – Sometimes unfair
1 – Usually unfair
0– Unfair

6. Was your performance in assignments discussed with you?
4 – Every time
3 – Usually
2 – Occasionally/Sometimes
1 – Rarely
0– Never
7. The institute takes active interest in promoting internship, student exchange, field visit
opportunities for students.
4 – Regularly
3 – Often
2 – Sometimes
1 – Rarely
0– Never
8. The teaching and mentoring process in your institution facilitates you in cognitive, social and
emotional growth.
4 – Significantly
3 – Very well
2 – Moderately
1 – Marginally
0– Not at all
9. The institution provides multiple opportunities to learn and grow.
4 – Strongly agree
3 – Agree
2 – Neutral
1 – Disagree
0– Strongly disagree
10. Teachers inform you about your expected competencies, course outcomes and programme
outcomes.
4 – Every time
3 – Usually
2- Occasionally/Sometimes
1 – Rarely
0– Never

11. Your mentor does a necessary follow-up with an assigned task to you.
4 – Every time
3 – Usually
2 – Occasionally/Sometimes
1 – Rarely
0 – I don't have a mentor
12. The teachers illustrate the concepts through examples and applications.
4 – Every time
3 – Usually
2 – Occasionally/Sometimes
1– Rarely
0 – Never
13. The teachers identify your strengths and encourage you with providing right level of
challenges.
4 – Fully
3 – Reasonably
2 – Partially
1 – Slightly
0- Unable to
14. Teachers are able to identify your weaknesses and help you to overcome them.
4 – Every time
3 – Usually
2 – Occasionally/Sometimes
1 – Rarely
0 – Never
15. The institution makes effort to engage students in the monitoring, review and continuous
quality improvement of the teaching learning process.
4 – Strongly agree
3 – Agree
2 – Neutral
1 – Disagree
0 – Strongly disagree

16. The institute/ teachers use student centric methods, such as experiential learning, participative
learning and problem solving methodologies for enhancing learning experiences.
4 – To a great extent
3 – Moderate
2 – Some what
1 – Very little
0 – Not at all
17. Teachers encourage you to participate in extracurricular activities.
4 – Strongly agree
3 – Agree
2 – Neutral
1 – Disagree
0 – Strongly disagree
18. Efforts are made by the institute/ teachers to inculcate soft skills, life skills and employability
skills to make you ready for the world of work.
4 – To a great extent
3 – Moderate
2 – Some what
1 – Very little
0 – Not at all
19. What percentage of teachers use ICT tools such as LCD projector, Multimedia, etc. while
teaching.
4 – Above 90%
3 – 70 – 89%
2 - 50 - 69%
1 – 30 – 49%
0 – Below 29%
20. The overall quality of teaching-learning process in your institute is very good.
4 –Strongly agree
3 – Agree
2 – Neutral
1 – Disagree
0 – Strongly disagree